# NOTE ON A PLASTRON (TESTUDINES, PLEURODIRA) FROM THE LOWER CRETACEOUS CRATO MEMBER, SANTANA FORMATION, BRAZIL<sup>1</sup>

(With 3 figures)

## GUSTAVO RIBEIRO DE OLIVEIRA<sup>2, 3, 4, 5</sup> ALEXANDER WILHELM ARMIN KELLNER<sup>2, 6, 7</sup>

ABSTRACT: Up to date, turtle remains from the Early Cretaceous Santana Formation were only described from the Romualdo Member (Aptian-Albian) and four species are known: *Araripemys barretoi* Price, 1973 (Pleurodira: Araripemydidae); *Santanachelys gaffneyi* Hirayama, 1998 (Cryptodira: Protostegidae); *Brasilemys josai* Lapparent de Broin, 2000 (Pleurodira: Brasilemydidae), and *Cearachelys placidoi* Gaffney, Campos & Hirayama, 2001 (Pleurodira: Bothremydidae). Here we report an incomplete plastron (MN 6745-V) from the lower section of this formation, constituted by the laminated limestone layers of the Crato Member (Aptian). Compared to other turtles from the Santana Formation, this material is referable to cf. *Araripemys* based on the presence of fontanels and the lack of a mesoplastron. It constitutes the oldest Testudines from Brazil, extending the record of *Araripemys* or a similar taxon deeper into the Aptian.

Key words: Early Cretaceous. Testudines. Pleurodira. Crato Member. Santana Formation.

RESUMO: Nota sobre um plastrão (Testudines, Pleurodira) do Membro Crato, Cretáceo Inferior, Formação Santana, Brasil.

Até o momento foram descritos restos de tartarugas do Cretáceo Inferior apenas no Membro Romualdo, unidade estratigráfica superior da Formação Santana (Aptiano-Albiano) e quatro espécies são conhecidas: *Araripemys barretoi* Price, 1973 (Pleurodira: Araripemydidae); *Santanachelys gaffneyi* Hirayama, 1998 (Cryptodira: Protostegidae); *Brasilemys josai* Lapparent de Broin, 2000 (Pleurodira: Brasilemydidae) e *Cearachelys placidoi* Gaffney, Campos & Hirayama, 2001 (Pleurodira: Bothremydidae). Neste trabalho é descrito um plastrão incompleto (MN 6745-V) da parte inferior desta formação, constituída pelas camadas de calcário finamente laminado do Membro Crato (Aptiano). Comparado com outras tartarugas da Formação Santana, esse material refere-se, baseado na presença de fontanelas e ausência de mesoplastrão, a cf. *Araripemys*. Essa ocorrência constitui o registro mais antigo de Testudines do Brasil, estendendo o registro de *Araripemys* ou de um táxon similar para o Aptiano.

Palavras-chave: Cretáceo Inferior. Testudines. Pleurodira. Membro Crato. Formação Santana.

#### INTRODUCTION

The Araripe Basin, located in northeastern Brazil between the states of Ceará, Piauí and Pernambuco, is worldwide famous for the diverse and exquisitely well preserved fossil assemblages that are present in the Santana Formation (Fig.1) (*e.g.* MAISEY, 1991). This lithostratigraphic unit is subdivided into three members named, from base to top, Crato, Ipubi and Romualdo (BEURLEN, 1971). Those layers were formed during the Lower Cretaceous (Aptian / Albian; PONS *et al.*, 1990) and have yielded several fossil reptiles such as dinosaurs, pterosaurs, and crocodilomorphs (*e.g.* KELLNER, 1998). Turtles are also known from the Santana Formation, but were only described from the Romualdo *lagerstätte*. Here we describe the first turtle remain from the Crato Member (Aptian, PONS *et al.*, 1990), which consists of an incomplete and isolated plastron (MN 6745-V) housed in the

<sup>&</sup>lt;sup>1</sup> Submitted on August 8, 2005. Accepted on August 31, 2005.

<sup>&</sup>lt;sup>2</sup> Museu Nacional/UFRJ, Departamento de Geologia e Paleontologia. Quinta da Boa Vista, São Cristóvão, 20940-040, Rio de Janeiro, RJ, Brasil.

<sup>&</sup>lt;sup>3</sup> Museu Nacional/UFRJ, Programa de Pós-Graduação em Ciências Biológicas (Zoologia). Quinta da Boa Vista, São Cristóvão, 20940-040, Rio de Janeiro, RJ, Brasil.

<sup>&</sup>lt;sup>4</sup> Fellow of Coordenação de Aperfeiçoamento de Pessoal de Nível Superior (CAPES).

<sup>&</sup>lt;sup>5</sup> E-mail: gustavoliveira@gmail.com.

<sup>&</sup>lt;sup>6</sup> Fellow of Conselho Nacional de Desenvolvimento Científico e Tecnológico (CNPq).

<sup>&</sup>lt;sup>7</sup> E-mail: kellner@mn.ufrj.br.

collection of the Paleovertebrate Sector of the Geology and Paleontology Department of the Museu Nacional (MN), Rio de Janeiro. The specimen was collected in one of the several quarries that are being mined around the town of Nova Olinda in the State of Ceará, northeastern Brazil.

The specimen studied here (MN 6745-V) consists of an incomplete left plastron, composed of the hyoplastron and the hypoplastron of the left side (Fig.2). It was found isolated in light-beige coloured laminated limestone from the Crato Member.

### DESCRIPTION

Most specimens found in the Crato *lagerstätte* are compacted and distorted, but MN 6745-V is three dimensionally preserved, a condition similar to the material from the Romualdo Member. The bone surface is also well preserved, showing a brownish colour. Except for the posterior part of the hypoplastron, no evidence of breakage was found at the edges of both elements, indicating that they were detached from the right part of the plastron and the carapace naturally before the fossilization process.

MN 6745-V is exposed in internal view. The bone surface is rather smooth. The hyo- and hypoplastron are strongly sutured. Both are dorsoventally flattened elements, a common feature among Testudines. The articulation surface of the hypoplastron for the entoplastron (not preserved) is very deep. Despite being somewhat fragmented, it is possible to note that the articulation surface between the hypoplastron and the xiphiplastron (nor preserved) is deep too.

Two fontanels are clearly visible: one between the hyoplastron and the entoplastron and another between the hyoplastron and the hypoplastron, the latter being the largest. The posterior portion of the hypoplastron is broken and no xiphiplastron is preserved. However, it is very likely that a third fontanel between those elements was also present. This specimen lacks a mesoplastron.

### DISCUSSION

Until now turtle remains were only described from the Romualdo lagerstätte, with the following taxa known: Araripemus barretoi Price, 1973 (Pleurodira: Araripemydidae); Santanachelys gaffneyi Hirayama, 1998 (Cryptodira: Protostegidae); Brasilemys josai Lapparent de Broin, 2000 (Pleurodira: Brasilemydidae), and Cearachelys placidoi Gaffney, Campos & Hirayama, 2001 (Pleurodira: Bothremydidae). Besides those there is an unnamed turtle (FR 4922) deposited in the Forschungsinstitut Senckenburg, Frankfurt, Germany, that was figured (GAFFNEY & MEYLAN, 1991) and briefly discussed in the literature (MEYLAN, 1996; LAPPARENT-DE-BROIN, 2000; GAFFNEY et al., 2001) and several undescribed specimens. Although known for some time (e.g. KELLNER, 1998; VIANA & NEUMANN, 2002), turtle remains from the Crato Member were never described before.

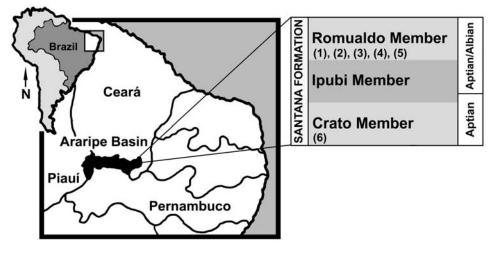


Fig.1- Map showing the Araripe Basin and the members that form the Santana Formation. Ages based on PONTE & PONTE FILHO (1996). The numbers indicate turtle taxa recovered from those deposits as follows: (1) *Araripemys barretoi*; (2) FR 4922; (3) *Santanachelys gaffneyi*; (4) *Brasilemys josai*; (5) *Cearachelys placidoi*; (6) cf. *Araripemys*.

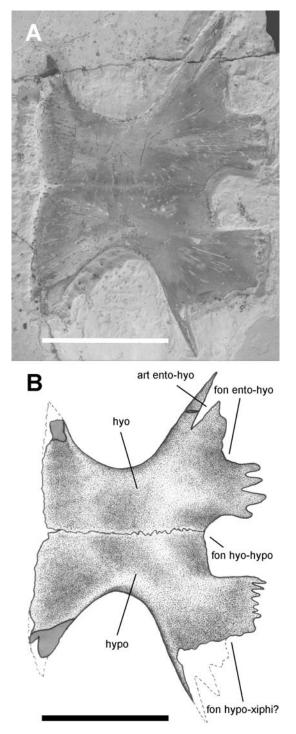


Fig.2- Internal view of cf. *Araripemys* specimen MN 6745-V. (A) photo; (B) drawing. Abbreviations: (hyo) hyoplastron; (hypo) hypoplastron; (art ento-hyo) articulation surface between entoplastron and hyoplastron; (fon ento-hyo) fontanel between entoplastron and hypoplastron; (fon hyo-hypo) fontanel between hypoplastron and xiphiplastron. Scale bar: 50mm.

Despite being incomplete, the new specimen (MN 6745-V) can be compared with the Romualdo turtles (Fig.3 and Tab.1). MN 6745-V shows at least two and very likely three - fontanels which are absent in FR 4922 and Cearachelys placidoi. Santanachelys gaffneyi also differs from the new material since it has only one fontanel (HIRAYAMA, 1998). FR 4922, and Cearachelys placidoi further show the presence of a mesoplastron which is absent in MN 6745-V. Although no information of the plastron of the pelomedusoid Brasilemys josai is available (LAPPARENT-DE-BROIN, 2000), it possible had a reduced and lateral mesoplastron and lacked fontanels, like all other members of the Pelomedusoides (DE-LA-FUENTE, 2003). Santanachelys gaffneyi has a shallow articulation surface between the entoplastron and the hyoplastron, contrasting to the deeper condition found in MN 6745-V. The Crato specimen shares with Araripemys barretoi the presence of fontanels and the absence of a mesoplastron. Based on those features and in the absence of any main anatomical difference, the new specimen is referred to this taxon as cf. Araripemys.

While there is consensus among researchers regarding the depositional environment of the Romualdo layers, interpreted as an ancient lagoon, there is some controversy regarding the Crato *lagerstätte*. Most authors regard the laminated layers of the Crato Member as formed under fresh water conditions (*e.g.* BEURLEN, 1971; MAISEY, 1991; KELLNER, 1994) while others favor a stratified hypersaline lagoonal system (MARTILL, 1993). Therefore, the occurrence of *Araripemys* in both deposits is of considerable interest.

Since first described, Araripemys barretoi is regarded as a marine form (PRICE, 1973). In the Romualdo deposits, Araripemus barretoi is the most common turtle. There are about 30 individuals known, all of them dispersed in several public collections. However, based on the extensive collecting done in those deposits (KELLNER, 2002), the total number of specimens must be closer to 100. The Crato deposits have been extensively mined in the last decade (VIANA & NEUMANN, 2002), but so far show only a few turtle specimens, including the specimen (MN 6745-V) reported here. This difference in numbers cannot be explained by taphonomic reasons and there is no detectable bias in preservation or collecting. A similar picture is observed in fishes, where taxa common to the Romualdo lagerstätte are found in limited numbers in the Crato deposits (e.g. MAISEY, 1991, MARTILL & BRITO, 2000).

Arq. Mus. Nac., Rio de Janeiro, v.63, n.3, p.523-528, jul./set.2005

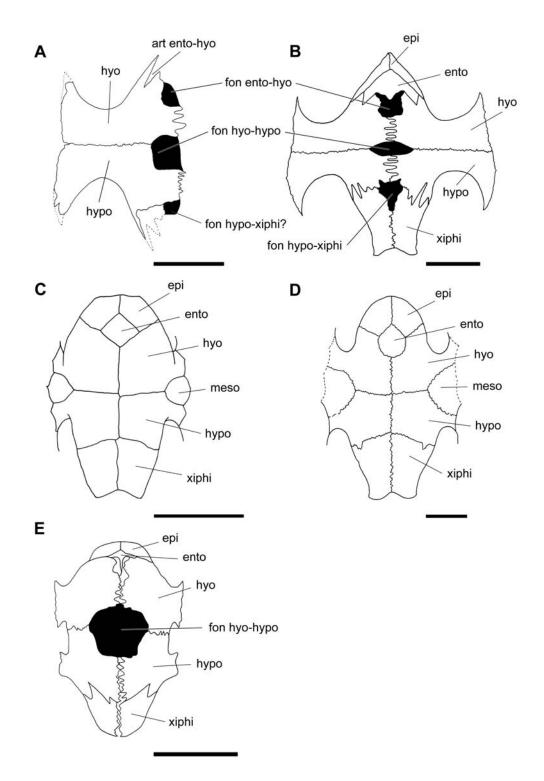


Fig.3- Comparison of the plastron from the Santana Testudines. Internal view of the (A) MN 6745-V. Ventral view of (B) *Araripemys barretoi*; (C) *Cearachelys placidoi*; (D) *Brasilemys josai*; (E) *Santanachelys gaffneyi*. Abbreviations: (epi) epiplastron; (ento) entoplastron; (hyo) hyoplastron; (hypo) hypoplastron; (xiphi) xiphiplastron; (meso) mesoplastron; (fon ento-hyo) fontanel between entoplastron and hypoplastron; (fon hyo-hypo) fontanel between hypoplastron; and hypoplastron; (fon hypo-xiphi) fontanel between hypoplastron and xiphiplastron. Scale bar: 50mm.

Arq. Mus. Nac., Rio de Janeiro, v.63, n.3, p.523-528, jul./set.2005

CHARACTER	A. barretoi	FR4922	S. gaffneyi	C. placidoi	MN 6745-V
Mesoplastron	absent	present	absent	present	absent
Plastral fontanelles	three	absent	one	absent	likely three
Contact ento-hyoplastral	deep	shallow	shallow	shallow	deep
Contact xiphi-hypoplastral	deep	shallow	deep	shallow	deep

TABLE 1. Features of the plastron of the Testudines from the Santana Formation

There seems to be little doubt that the paleoenvironment of both deposits was quite distinct, as repeatedly pointed out in the literature (e.g. BEURLEN, 1971; MAISEY, 1991; KELLNER, 1994). The occurrence of cf. Araripemys in the Crato *lagerstätte* does not help to clarify if those deposits were formed under freshwater or lagoonal conditions. MARTILL & BRITO (2000) regarded the Crato deposits as representing a lagoon with high salinity where marine fishes entered occasionally. Under this scenario, other organisms that lived in salt water conditions - like Araripemys - might have potentially entered this lagoon as well. It is, however, also possible, that this turtle (and the fishes) occasionally entered a fresh water lake during local and sporadic marine ingressions. The presence of anurans, as repeatedly pointed out in the literature, seems to favor a freshwater depositional environment and therefore the latter hypothesis is favored here.

Lastly, from the stratigraphical view, it is interesting to point out that, as Crato Member is older than the Romualdo Member (PONS et al., 1990), MN 6745-V therefore extends the record of Araripemys or a similar taxon to the Aptian. Nevertheless, MN 6745-V is presently the oldest described Testudines known from Brazil.

#### ACKNOWLEDGMENTS

We wish to thank Diogenes de Almeida Campos and Rita Cassab (Museu de Ciências da Terra -Departamento Nacional de Produção Mineral) for access to the type specimen of Araripemys barretoi (DGM 756-R); Pedro Romano and Juliana Savão (Museu Nacional - Rio de Janeiro - MNRJ) for comments on the original version of this manuscript; Vanessa Machado (MNRJ) for the illustrations of the figures 2 and 3; Pedro Romano and Orlando Grillo (MNRJ) for help to produce the figure 1. Taissa Rodrigues (MNRJ), Marcelo Carvalho (MNRJ) and Jorge Calvo (Universidad

Nacional del Comahue) are thanked for reviewing this manuscript. This project was partially supported by CAPES (to G.R.Oliveira), CNPq (#304785/2003-2) and FAPERJ (#E-26/ 152.442/2002/2005) (grants to A.W.A.Kellner).

#### REFERENCES

- BEURLEN, K., 1971. As condições ecológicas e faciológicas da Formação Santana na Chapada do Araripe (Nordeste do Brasil). Anais da Academia Brasileira de Ciências, Rio de Janeiro, 43:411-415.
- DE-LA-FUENTE, M.S., 2003. Two new pleurodiran turtles from the Portezuelo Formation (Upper Cretaceous) of Northern Patagonia, Argentina. Journal of Paleontology, Iowa City, 77(3):559-575.
- GAFFNEY, E.S.; CAMPOS, D.A.; HIRAYAMA, R., 2001. Cearachelys, a new side-necked turtle (Pelomedusoides: Bothremydidae) from the Early Cretaceous of Brazil. American Museum Novitates, New York, **3319**:1-20.
- GAFFNEY, E.S. & MEYLAN, P.A., 1991. Primitive pelomedusid turtle. In: MAISEY, J.G. (Ed.) Santana Fossils: An Illustrated Atlas. Neptune City: T.F.H. Publications, p.335-339.
- HIRAYAMA, R., 1998. Oldest known sea turtle. Nature, London, 392:705-708.
- KELLNER, A.W.A., 1994. Remarks on pterosaur taphonomy and paleoecology. Acta Geologica Leopoldensia, São Leopoldo, 39(1):175-189.
- KELLNER, A.W.A., 1998. Panorama e perspectiva do estudo de répteis fósseis no Brasil. Anais da Academia Brasileira de Ciências, Rio de Janeiro, 70(3):647-676.
- KELLNER, A.W.A., 2002. Membro Romualdo da Formação Santana, Chapada do Araripe, CE. Um dos mais importantes depósitos fossilíferos do Cretáceo brasileiro. In: SIGEP, Comissão Brasileira de Sítios Geológicos e Paleobiológicos. Sítios Geológicos e Paleontológicos do Brasil. Brasília. p.121-130.
- LAPPARENT-DE-BROIN., F., 2000. The oldest prepodocnemidid turtle (Chelonii, Pleurodira), from the early Cretaceous, Ceará State, Brasil, and its environment. Treballs del Museu de Geologia de Barcelona, Barcelona, 9:43-95.

# MAISEY, J.G., 1991. Santana Fossils: An Illustrated Atlas. Neptune City: T.F.H. Publications. 459p.

- MARTILL, D.M., 1993. Fossils of Santana and Crato Formations, Brazil. **Palaentological Association Field Guides to Fossils.** London, **5**:1-158.
- MARTILL, D.M. & BRITO, P.M., 2000. First record of *Calamopleurus* (Actinopterygii: Halecomorphi: Amiidae) from the Crato Formation (Lower Cretaceous) of North-East Brazil. **Oryctos**, Espéraza, **3**:3-8.
- MEYLAN, P.A., 1996. Skeletal morphology and relationships of the Early Cretaceous side-necked turtle, *Araripemys barretoi* (Testudines: Pelomedusoides: Araripemydidae), from the Santana Formation of Brazil. **Journal of Vertebrate Paleontology,** Northbrook, **16**(1):20-33.
- PONS, D.; BERTHOU, P.Y. & CAMPOS, D.A., 1990. Quelques observations sur la palynologie de l'Aptien

supérieur et de l'Albien do bassin d'Araripe (N-E du Brasil). **Atas do 1º Simposio sobre a Bacia do Araripe e das Bacias interiores do Nordeste,** Crato. p.142-252.

- PONTE, F.C. & PONTE FILHO, F.C., 1996. Evolução tectônica e classificação da Bacia do Araripe. Boletim do 4º Simpósio sobre o Cretáceo do Brasil, Rio Claro. p.123-133.
- PRICE, L.I., 1973. Quelônio Amphichelydia no Cretáceo Inferior do Nordeste do Brasil. Revista Brasileira de Geociências, São Paulo, 3(2):84-95.
- VIANA, M.S.S. & NEUMANN, V.H.L., 2002. Membro Crato da Formação Santana, Chapada do Araripe, CE. Riquíssimo registro de fauna e flora do Cretáceo. In: SIGEP, Comissão Brasileira de Sítios Geológicos e Paleobiológicos. Sítios Geológicos e Paleontológicos do Brasil. Brasília. p.113-120.